

T8 LED GLASSv4 22W-NW 33218

LED light source 5905339332189

























Kanlux T8 LED GLASS is a well-known and proven line of fluorescent lamps based on high-performance LED diodes, which are placed in a milky, glass body, thanks to which they evenly emit light. High-quality workmanship and care for the best-class components are the most important features of Kanlux T8 LED GLASSv4. In addition, these unique LED lamps have a 3-year warranty and a luminous efficacy of up to 160 lumens from Watt.

TYPE OF LIGHT SOURCE:

Lighting technology used: LED

Non-directional or directional light source: NDLS

Mains or non-mains light source: MLS Connected light source (CLS): no Colour-tuneable light source: no High luminance light source: no

Anti-glare shield: no

Dimmable: no

PRODUCT PARAMETERS:

Colour: white

Compatible with a dimmer: no

Power supply of T8 LED fluorescent lamps: Unilateral

Width [mm]: 28 Height [mm]: 1512 **Depth [mm]**: 28 Diameter [mm]: 28

Rated voltage [V]: 220-240 AC Rated frequency [Hz]: 50 Lamp rated current [mA]: 105

Rated power [W]: 22

Total rated luminous flux [lm]: 3520

Rated beam angle [°]: 220 Lampshade material: glass Light source: T8 LED Diode type: LED SMD Colour temperature: white Cap (Light source): G13

Rated lamp-service life [h]: 30000 Number of on/off cycles: ≥30000

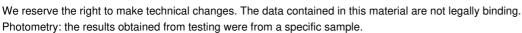
Ambient temperature range to which the product can be

exposed: -10÷40

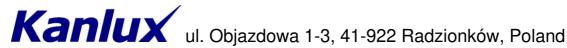
Light source shape: linear

Additional information: Light source (LS)

Date of issue: 11.06.2024, 16:05








T8 LED GLASSv4 22W-NW 33218

LED light source





Mercury content: no

Replacement LED light switch: not included

PARAMETERS FOR LED AND OLED LIGHT SOURCES:

Energy consumption in on-mode of the light source

(kWh/1000h): 22

Energy efficiency class: C

Useful luminous flux of the light source Ouse [lm]: 3520 Useful luminous flux of the light source Quse [lm]: in sphere

(360°)

Correlated colour temperature [K]: 4000 Colour consistency in McAdam ellipses: 6 On-mode power of the light source Pon [W]: 22

Height of the light source [mm]: 1512 Width of the light source [mm]: 28 Depth of the light source [mm]: 28

Colour rendering index: 80

Chromaticity coordinates (x): 0.38 Chromaticity coordinates (y): 0.38 Claim of equivalent power [W]: 203 R9 colour rendering index value: 6

Survival factor: 0.9

The lumen maintenance factor: 0.96

PARAMETERS FOR LED AND OLED MAINS LIGHT SOURCES:

Displacement factor (cos φ1): 0.9

LED light source replaces a fluorescent light source without integrated ballast of a particular wattage: Not applicable

Flicker metric (Pst LM): 1,0

Stroboscopic effect metric (SVM): 0.4

LOGISTIC DATA:

Unit of measurement: unit Packaging method: 25

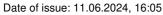
Number of units in the secondary packaging: 1

Number of units in the packaging: 25

Net unit weight [g]: 210 **Grammage [g]**: 272.8 Gross unit weight [g]: 236

Length of a unit pack [cm]: 151.5 Width of a unit pack [cm]: 3 Height of a unit pack [cm]: 3

Weight of a cardboard box [kg]: 6.82 Width of a cardboard box [cm]: 19.5 Height of a cardboard box [cm]: 19







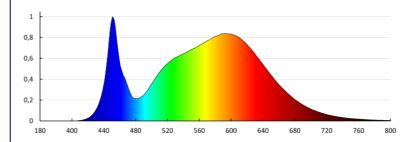
T8 LED GLASSv4 22W-NW 33218

LED light source

Length of a cardboard box [cm]: 156 Volume of a cardboard box [m³]: 0.057798

ADDITIONAL INFORMATION:

- One-way fluorescent LED-power supply
- 3 years Warranty under the terms of the warranty statement, available on our website



ACCESSORIES

26069

T8 LED STARTER

Replacement LED light switch (26069)





